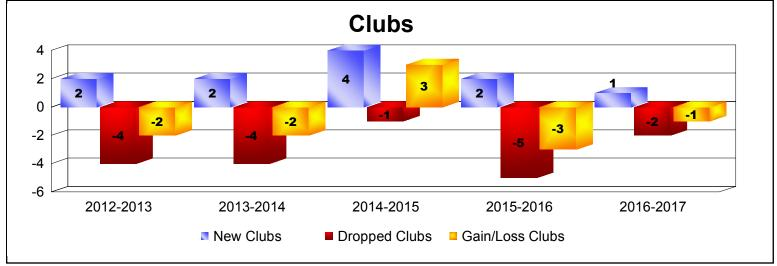
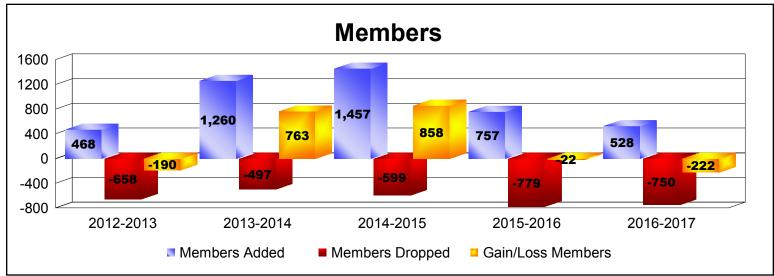
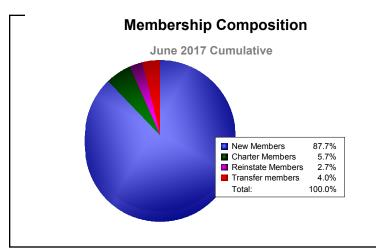
District 330 A

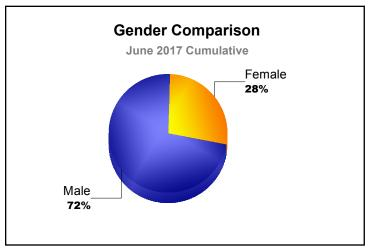
As of June 2017 Cumulative

Year	New Clubs	Dropped Clubs	Gain/ Loss Clubs	New Members	Charter Members	Reinstate Members	Transfer Members	Total Member Added	Total Members Dropped	Gain/ Loss Members
2012-2013	2	-4	-2	382	65	14	7	468	-658	-190
2013-2014	2	-4	-2	1167	65	14	14	1260	-497	763
2014-2015	4	-1	3	1294	120	25	18	1457	-599	858
2015-2016	2	-5	-3	637	71	29	20	757	-779	-22
2016-2017	1	-2	-1	463	30	14	21	528	-750	-222
Average	2	-3	-1	789	70	19	16	894	-657	237









MBR0065 Page 1 of 1 7/21/2017 12:50:28PM